

Certificate of Analysis

Reference Material - Primary Standard

Product Name: trans-11-Nor-9-carboxy- Δ^9 -THC-D₃ 0.1 mg/ml in Methanol

Catalogue Number:	LGCAMP1088.82-02	
Lot Number:	14564	HOO
CAS Number:	136844-96-7	OH OH
Molecular Formula:	$C_{21}H_{25}D_3O_4$	
Molecular Weight:	347.46	
Solvent:	Methanol	
Volume per Ampoule:	Not less than 1 ml 1	
		and Enantiomer D D
Long-term Storage:	2 to 8 °C, dark	

Expiry Date:March-2016Intended Use:The primary aim of this material is for identification, calibration and quantification.

Component	Concentration ("as is")	Uncertainty		
see product name	0.1001 mg/ml ²	$U = 0.0007 \text{ mg/ml}^{-3}$		
Uncertainty of the concentration is expressed as an expanded uncertainty in accordance with ISO 17025 and Guide 34 at the				
about 95 % level of confidence using a coverage factor of $k = 2$ and has been calculated by statistical analysis of our				
production system and incorporates uncertainty of the purity, material density and balance and weighing technique.				
Concentration based on material weighings and material purity factor (assay of the neat material).				

The solution's concentration and homogeneity are verified by independent method.

LGC certifies that this standard meets the specification stated in this certificate and warrants this product to meet the stated acceptance criteria through the retest date when stored unopened as recommended. Product should be used shortly after opening to avoid concentration changes due to evaporation. Warranty does not apply to ampoules stored after opening.

Release Date: Luckenwalde, April 2012

Signed:

Dr. Sabine Schröder Unit for Reference Materials

¹ Ampoules are overfilled to ensure a minimum 1 ml volume fill. We advise laboratories to use measured volumes of this standard solution before diluting to the desired concentration.

² The value is based on the results of analytical techniques, which calibration and verification was carried out with standards traceable to SI-units. The value is expressed on an "as is" basis.

The concentration with its uncertainty is valid in the range between 19 °C and 25 °C.

The identity is verified by data from international scientific literature.

Gravimetrically prepared using qualified balances calibrated annually by accredited calibration service. Calibration verification performed daily prior to use utilizing weights traceable to SI via other mass standards. ³ The uncertainty "U" is the expanded uncertainty estimated in accordance with the Guide to the Expression of Uncertainty in

³ The uncertainty "U" is the expanded uncertainty estimated in accordance with the Guide to the Expression of Uncertainty in Measurement (GUM). It is corresponding to a level of confidence of about 95 %. Standard uncertainties are indicated with "u".





LGC GmbH, Im Biotechnologiepark, TGZ II, D-14943 Luckenwalde, Germany

© 2012 LGC limited. All rights reserved. LGC Standards is part of the LGC Group. LoGiCal is a registered trademark of LGC Standards GmbH Excellence through measurement



Verification of Concentration and Homogeneity					
Lot Number	Verified Concentration (mg/ml) % RSD - Homogeneity				
	Result Acceptance Criteria Result Acceptance Criteria				
14564	0.0990 ± 3 % 1.048 ≤ 3 %				
Concentration verified by HPLC					

Solution Standard	Assay Parameters E	External Calibration (100 % amount)		
Analysis Method	HPLC			
Column:	Hypersil Gold (C18), 5 μm, 150 x 4.6 mr	n Number of Measurements: 6		
Injector:	Auto; 8 μl; 0.1 mg/ml in Methanol			
Flow:	1.0 ml/min, 40 °C	Detector: 210 nm		
Conditions:	mob. Phase A: 1.36 g/l KH ₂ PO ₄ , pH 5.0 mob. Phase B: Acetonitrile			
	0-7 min A/B 40/60, 7-10 min A/B to 10/9 10-12 min A/B to 40/60, 12-20 min A/B 4			

Neat Material Data			
Product Name:	trans-11-Nor-9-	carboxy-∆ ⁹ -THC-D ₃	
CAS Number:	136844-96-7		
Molecular Formula:	$C_{21}H_{25}D_{3}O_{4}$		
Molecular Weight:	347.46		
Compound Lot:	7389		
Test		Method	Result
Melting Point (°C)*		SOP 06-010	197 °C
¹ H-NMR Spectrum*		SOP 06-053	conform / complies to structure
IR Spectrum*		SOP 06-036	conform / complies to structure
Mass Spectrum (ESI)	*	SOP 06-022	conform / complies to structure
Isotopic Purity by HRI	MS		0.48 % D ₂ , 99.52 % D ₃
Assay by quantitative NMR (as is)* Quant. NMR 98.23 %			98.23 %
The expanded uncert a coverage factor of k		the assay is U = 0.41 %	a (about 95 % level of confidence using

*: Validated method performed by ISO/IEC 17025 accredited testing lab. Purity factor does not include adjustment for chiral and/or isotopic purity.

The assay of the neat material is verified by the 100 % method using HPLC, corrected with water (KFT) and residual solvents.





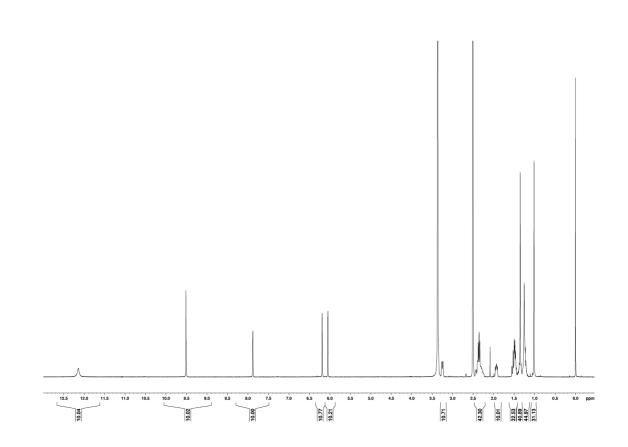
I. Identity

The identity of the reference substance (neat material) was established by the following analyses.

Ia. ¹H-NMR Spectrum

Conditions: 400 MHz, DMSO

The structure is confirmed with the signals of the spectrum and their interpretation.

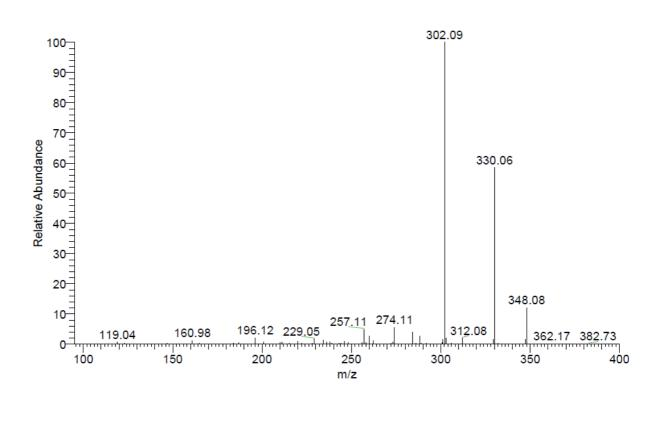






Ib. Mass Spectrum

Method: 4.5 kV ESI; vaporization temperature: 200 °C, direct inlet



m/z	fragments
348.08	[MH]
330.06	[MH – H ₂ O]
302.09	[M – COOH]

The signals of the mass spectrum and their interpretation are consistent with the structural formula.



LGCAMP1088.82-02 Lot Number 14564

LGC GmbH, Im Biotechnologiepark, TGZ II, D-14943 Luckenwalde, Germany © 2012 LGC limited. All rights reserved. LGC Standards is part of the LGC Group. LoGiCal is a registered trademark of LGC Standards GmbH



Ic. IR Spectrum

100 Result of Peak Picking No. Position Intensity 2927.41 1670.05 85.6927 71.449 1 2 M -3 4 5 6 7 8 9 10 11 12 13 90 1626.66 81.1985 81.1985 81.9381 76.1264 73.8785 79.7688 84.0593 1577.49 1425.14 1261.22 1185.04 %Т Į 1132.01 80 1038.48 945.913 867.81 824.42 731.853 80.6965 87.494 88.0727 88.1459 86.3516 70 65 4000 1800 1700 1600 1500 1400 1300 1200 1100 1000 900 800 3600 3400 3200 3000 2800 2600 2400 2200 2000 650 Wavenumber [cm-1]

Method: attenuated total reflection fourier transform infrared (ATR-FTIR) spectroscopy

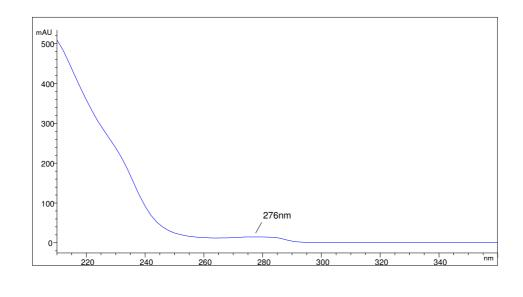
The signals of the IR spectrum and their interpretation are consistent with the structural formula.

Id. Melting Point

197 °C

Ie. UV Spectrum

Method: HPLC (DAD-detection)

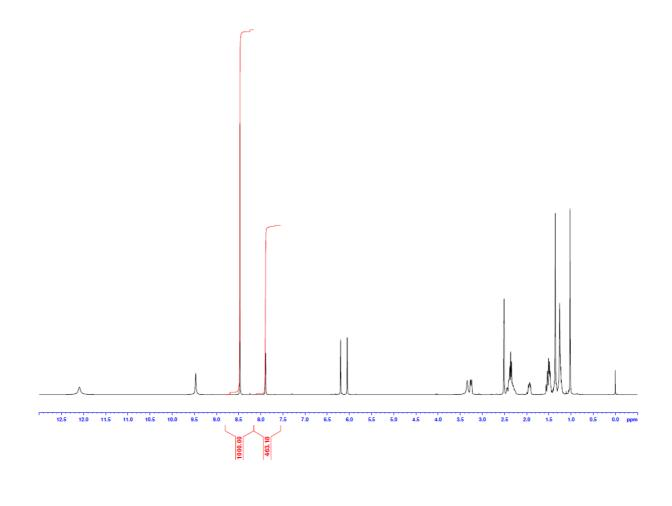






II. Assay by quantitative NMR spectroscopy

The assay of the reference substance was established by quantitative NMR spectroscopy in DMSO- d_6 as the solvent and with 2,3,5,6-Tetrachloro-1-nitrobenzene (certified reference material, signal 8.16 – 8.80 ppm, 1 H) as internal standard.



Results:	
Average	98.23 %
Number of results	n=6
Uncertainty U (expanded)	0.41 %

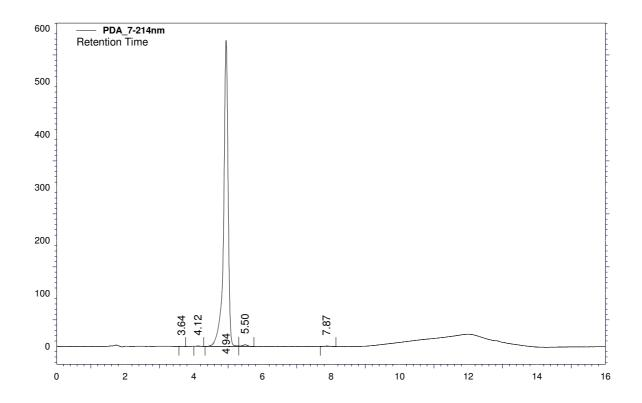




III. Purity

Illa. High Performance Liquid Chromatography (HPLC)

The purity of the reference substance (neat material) was analysed by high performance liquid chromatography (HPLC).



Area Percent Report - Sorted by Signal

Pk #	Retention Time	Area	Area %	
1	3.64	383	0.01	
2	4.12	4160	0.08	
3	4.94	5232459	99.22	
4	5.50	29210	0.55	
5	7.87	7512	0.14	
Totals		5273724	100.00	

For the calculation the system peaks were ignored. The content of the analyte was determined as ratio of the peak area of the analyte and the cumulative areas of the purities, added up to 100 %.





HPLC Conditions:

Column:	Conditions:				Detector:	Injector:
Hypersil Gold (C18)	1.0 ml/min, 40	1.0 ml/min, 40 °C			DAD	Auto
5 μm, 150 x 4.6 mm	<u>mob. Phase A:</u> 1.36 g/l KH₂PO₄, pH 5 <u>mob. Phase B:</u> Acetonitrile			214 nm	2 μl; 0.104 mg/ml in Methanol	
	0 – 6 min	A/B		40/60		
	6 – 9 min	A/B	to	10/90		
	9 – 11 min	A/B	to	40/60		
	11 – 16 min	A/B		40/60 (v/v)		

Results:

Arithmetic mean (n=3) 99.22 %

IIIb. Water Content

Method: coulometric Karl Fischer titration

Results:

Arithmetic mean (n=3) 0.19 % (mass fraction)

IIIc. Residual Solvents

Method: ¹H-NMR

Result: 0.77 % Acetonitrile

IV. Stability and Homogeneity

Accelerated stability studies indicate no significant instability. The given validity period is based on this data. This is backed up by historical data over the range of several years for the neat substance. Homogeneity assured by validated process of preparation (incl. ampoulation), verified by homogeneity testing (HPLC).





V. Further Information

General

For laboratory use only. Not suitable for human or animal consumption.

This material conforms to the characteristics of a primary standard as described within ISO Guide 30 (Terms and definitions used in connection with reference materials).

The certified values quoted in this certificate are LGC's best estimate of the true values within the stated uncertainties and based on the techniques described in this certificate.

Handling of the RM

Before usage of the RM, it should be allowed to warm to room temperature. The concentration with its uncertainty is guaranteed in the range between 19 °C and 25 °C. The uncertainty accounts for the temperature-dependent density in this range.

Quality Control Assessment

The product quality is controlled by regularly performed quality control tests (retests).

Revision	Date	Reason for Revision
00	April 2012	Release of the Lot – initial version
01	01 April 2013	Copyright added
•	· · · · · · · · · · · · · · · · · · ·	Mass fragments adapted
02	May 2014	Expiry Date adapted

